

PRECAST CONCRETE BUILDINGS

www.cxtinc.com 800.696.5766 H

CXT concrete restroom, concession, shower, utility, and multipurpose buildings are durable, versatile, strong, and can be easily customized to meet the specific needs of each project.

CXT restroom, shower, concession, utility, and multipurpose buildings are delivered to your site ready to use and require no construction, concrete blocks or tilt-up panels that increase installation time. Our structures are manufactured with high-strength precast concrete floors, walls, and roofs and are aesthetically designed in multiple floor plans, colors, and textures. Our vandal-resistant engineering minimizes abusive wear and maximizes our structures' service life under extreme conditions caused by flood, snow, wind and zone-4 seismic loads.

Our buildings meet all local and state building codes and A.D.A. specifications.

CXT concrete buildings are manufactured at three facilities in the United States: Nampa, Idaho; Hillsboro, Texas; and Williamstown, West Virginia. All three plants are ISO 9001:2015 certified, which means that they meet the highest standards of quality and safety.

SIMPLE TO INSTALL

- Minimal site preparation required.
- Pre-plumbed and wired for efficient installation.

READY TO USE

- Prefabricated and delivered complete and ready to use.
- Can typically be in use on the day of installation.

EASY TO MAINTAIN

- Interiors resist abusive wear.
- Quickly cleaned with warm soapy water and a brush.



CXT steel-reinforced concrete buildings are engineered to maintain their aesthetics and withstand extreme conditions caused by snow, wind, water, and zone 4 seismic loads.

Vandal-resistant components help minimize abusive wear and maximize the structures' service life.

Construction specifications:

- 5" thick steel-reinforced concrete roof
- #3 reinforcing perimeter bar
- 4x4xW8xW8 welded wire fabric
- ³/₈" studded steel weld plates
- 5000 PSI concrete
- 4" thick steel-reinforced concrete walls
- 5" thick steel-reinforced concrete floor

















Multiuser Restrooms

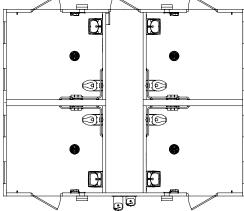
Arapahoe - 20' x 26'

Four Family Assist Flush Restrooms

Fixtures:

- · 4 ADA toilets
- · 4 sinks
- · ADA grab bars
- · Interior and exterior lights





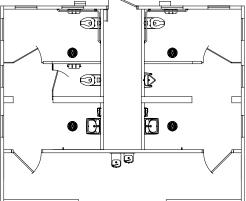
Montrose - 21' x 26'

Two Multiuser Fully Accessible Flush Restrooms

Fixtures:

- · 3 toilets (2 ADA)
- · 1 urinal
- · 2 sinks
- ADA grab bars
- · Interior and exterior lights





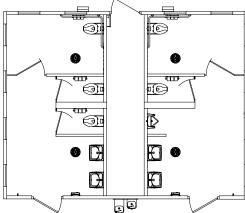
Taos - 20' x 26'

Two Multiuser Fully Accessible Flush Restrooms

Fixtures:

- 6 total, any combination of toilets and urinals (2 ADA)
- · 4 sinks
- · ADA grab bars
- Interior and exterior lights



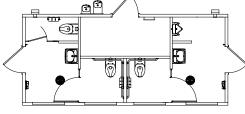


Kodiak - 10' 6" x 23' 8"

Two Multiuser Fully Accessible Flush Restrooms

- · 3 toilets (2 ADA)
- · 1 urinal
- · 2 sinks
- · ADA grab bars
- · Interior and exterior lights







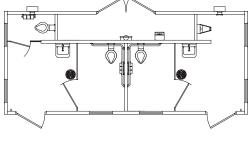
Dakota - 11' x 26'

Two Multiuser Fully Accessible Flush Restrooms

Fixtures:

- · 3 ADA toilets
- · 1 urinal
- · 2 sinks
- · ADA grab bars
- · Interior and exterior lights



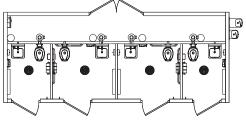


DK-4 - 11' x 26'

Four Single User Fully Accessible Flush Restrooms

- · 4 toilets (3 ADA)
- · 4 sinks
- · ADA grab bars
- $\boldsymbol{\cdot}$ Interior and exterior lights









Concession Buildings

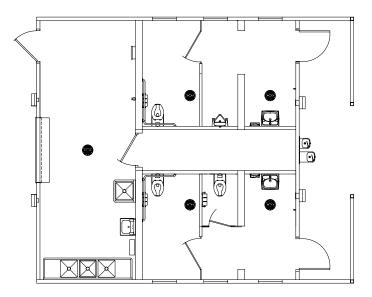
Malibu - 31' x 26'

Multiuser Restrooms with Concession

Fixtures:

- · 4 total, any combination of toilets and urinals (2 ADA)
- · 2 sinks
- · ADA grab bars
- · 6' roll-up concession door
- 3-compartment stainless steel sink
- · Interior and exterior lights



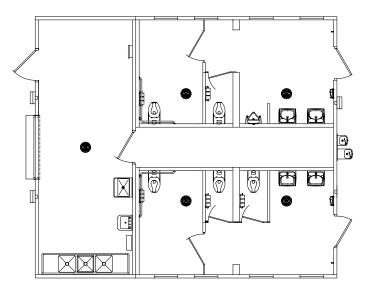


Pomona - 30' x 26'

Multiuser Restrooms with Concession

- · 6 total, any combination of toilets and urinals (2 ADA)
- · 4 sinks
- · ADA grab bars
- · 6' roll-up concession door
- 3-compartment stainless steel sink
- · Interior and exterior lights







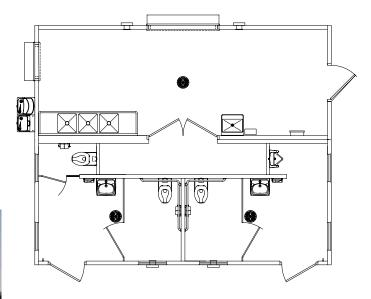
Keystone - 21' x 26'

Multiuser Restrooms with Concession

Fixtures:

- · 3 toilets (2 ADA)
- · 1 urinal
- · 2 sinks
- · ADA grab bars
- · 6' roll-up concession door
- · 3-compartment stainless steel sink
- · Interior and exterior lights



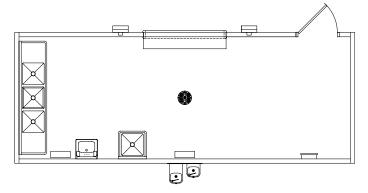


Fontana - 10' x 26'

Concession or Storage Building

- 6' roll-up concession door or storage door
- · 3-compartment stainless steel sink
- · Interior and exterior lights







Shower Buildings

Cheyenne - 26' x 30'

Two Multiuser Fully Accessible Restrooms with Four Separate Shower Rooms

Fixtures:

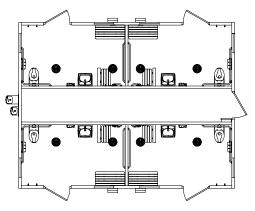
- · Water heater
- 6 total, any combination of toilets and urinals (2 ADA)
- · 4 sinks
- · ADA grab bars
- · Interior and exterior lights

Navajo - 20' x 26'

Four Family Assist Flush Restrooms with Showers

Fixtures:

- · Water heater
- 4 ADA toilets
- · 4 sinks
- · ADA grab bars
- · Interior and exterior lights



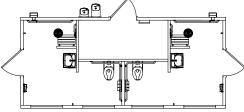
Rainier - 10'6" x 23'

Two Fully Accessible Restrooms with Showers

Fixtures:

- · Water heater
- · 2 ADA toilets
- · 2 sinks
- · ADA grab bars
- · Interior and exterior lights



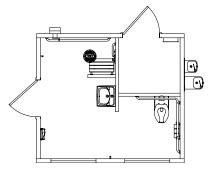


Pioneer - 10'6" x 12'

Single User Fully Accessible Restroom with Shower

- · Water heater
- · 1 ADA toilet
- · 1 sink
- ADA grab bars
- Interior and exterior lights







Tougher Than Kits, Block or Steel



Single User Restrooms

Two Single User Restrooms

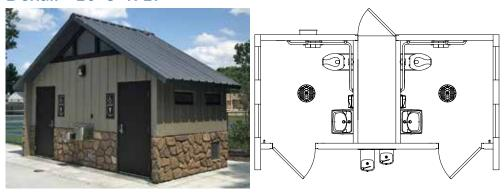
Fixtures:

- · 2 ADA toilets
- · 2 sinks
- · ADA grab bars
- · Interior and exterior lights

Cortez - 10' 3" x 17'

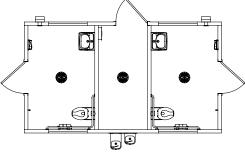


Denali - 10' 3" x 17'



Ozark II - 10' 6" x 18' 8"





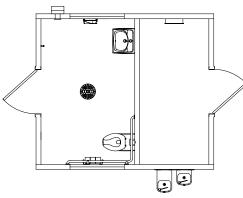
Unisex Restroom

Fixtures:

- · 1 ADA toilet
- · 1 sink
- · ADA grab bars
- · Interior and exterior lights

Ozark I - 10' 6" x 12'

































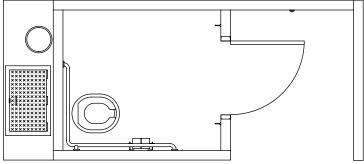
Single Vault Restrooms

One Single User Waterless Restroom

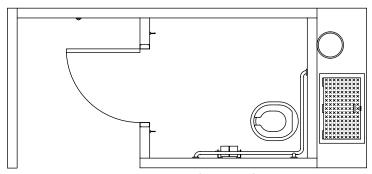
- · 1 waste clean out hatch
- · 1- 1,000 gallon concrete waste vault

Fixtures:

- · 1 ADA toilet riser with seat
- · ADA grab bars



Standard Single Vault Floor Plan (right hand)



Standard Single Vault Floor Plan (left hand)



Cascadian



Gunnison



Rocky Mountain



Sweet Smelling Technology

- Designed and placed to ensure an unobstructed airflow over the top of the vent stack for passive ventilation.
- The location of the wall vent and orientation of the building takes advantage of the unobstructed airflow.
- The positive continual air flow carries the vault air out through the vent pipe keeping the building odor-free.



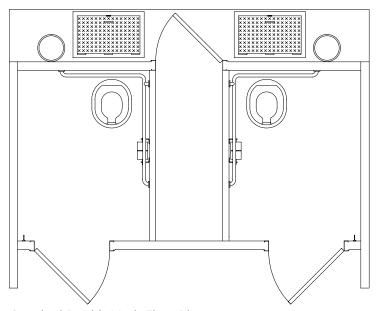
Double Vault Restrooms

Two Single User Waterless Restrooms

- · 2 waste clean out hatches
- · 2- 1,000 gallon concrete waste vaults

Fixtures:

- · 2 ADA toilet risers with seat
- · ADA grab bars



Standard Double Vault Floor Plan



Double Cascadian



Double Rocky Mountain



Tioga



Vault Installation

- Installed below ground level with vault dimensions that match the perimeter of the building to provide a stable structure that supports the full weight of the building.
- Each vault holds up to 1,000 gallons of waste (approximately 15,000 uses).
- Sloped so that waste will drain to the clean out end.
- Lined with a black polyethylene liner that is cast into the side walls of the concrete vault using dovetail embeds.





Custom Vault Designs

Wasatch

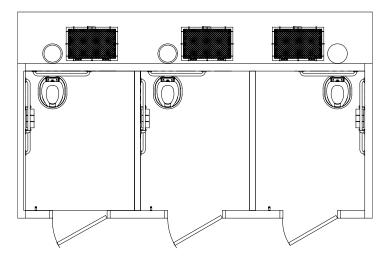
Three Single User Waterless Restrooms

- · 3 waste clean out hatches
- · 3- 1,000 gallon concrete waste vaults

Fixtures:

- · 3 ADA toilet risers with seat
- · ADA grab bars







CXT can customize vault restrooms that will meet your project needs. Contact your regional sales representative to aid in designing a custom vault building for your project.





Multipurpose/Utility Buildings

- Two standard sizes:
 - » 10' 6" x up to 12'
 - » 10' 6" x 12' to 20'
- Galvanized 3068 steel door
- Wall vent











- Customizable to accommodate a variety of uses, such as:
 - » Storage
 - » Electric and communication equipment
 - » Ticket/information building
 - » Pump and utility equipment
 - » Guard house and office







Custom Buildings

CXT can customize colors, textures and other options like privacy walls, porches and awnings to match the aesthetics of the project. Other rooms such as laundry, changing rooms, storage rooms, and locker rooms can be added to enhance the amenities at your location.



Flush restroom with custom roof pitch



Flush restroom and fish cleaning station



Flush restroom/concession with custom roll up door



Custom screen for double vault restroom

Contact your regional sales representative to assist with designing a custom building.



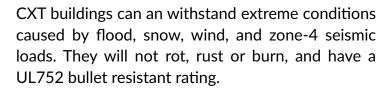
Flush restroom with golf cart shelter



Tough as Mother Nature



















CXT buildings can be found at recreational sites, including federal, state, county, city, and private facilities in the United States and Canada.

Our buildings are precast concrete structures that are designed for durability and ease of installation. CXT buildings require minimal site preparation and can typically be in use on the day of installation. They are prefabricated and delivered complete and ready to use, including plumbing and electrical where applicable. The interiors are designed to resist abusive wear and can be cleaned quickly with warm soapy water and a brush.











Colors

Exterior



DISCLAIMER: The color samples shown are approximations only. Job site-applied colors will vary from this color chart due to printing variances as well as the texture and porosity of the substrate. CXT® recommends applying a color sample to an inconspicuous area on the actual substrate to verify color choice.

Customers can also request specific colors by providing the paint code, paint supplier, and a description of the desired color.

Exterior Stone









Basalt Mountain Blend

Natural Grey

Romana



Textures














Split Face Block

Distressed Wood

Brick









Napa Valley

River Rock

Flagstone

Stacked Rock

Roof





Cedar Shake

Ribbed Metal



www.cxtinc.com 800.696.5766 sales@lbfoster.com

606 N. Pines Road, Suite 202 Spokane Valley, WA 99206



